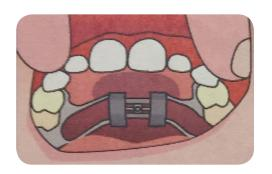
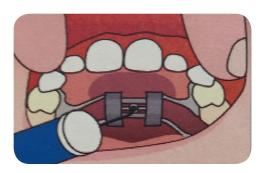


#### PALATAL EXPANDER INSTRUCTIONS



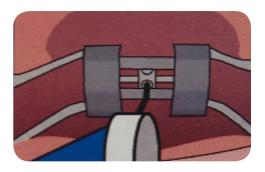
### Step1

In a well-lit area tip the patient's head back.



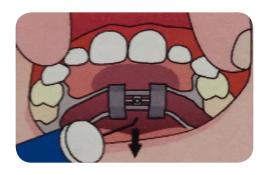
### Step 2

Place the key in the hole until it is firmly in place.



## Step 3

Pushing the key towards the back of the mount, you will notice the fender will rotate and the new hole will appear. The rotatation stops when the key meets the back on the expander.



# Step 4

By pushung back and down towards the tongue, remove the key. The next hole for insertion of key should now be visible.

